

NOE®top

formwork support Dated: 04.2019

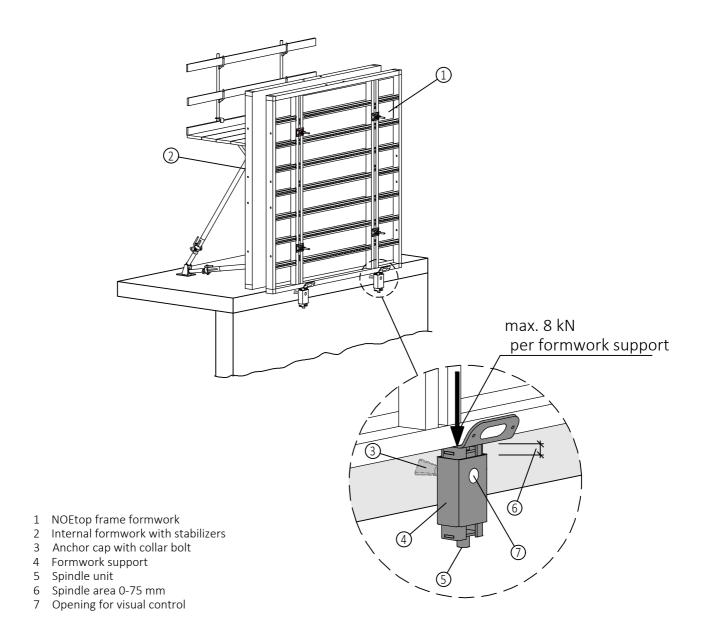




1 Overview of the NOEtop formwork support

The NOE formwork support serves as a support for the NOEtop frame formwork on walls where no scaffolding is used to place the formwork. It is attached to the wall or deck with the NOE anchor sleeve and the collar screw. It is not allowed to attach the walkway brackets or working scaffolds to the formwork on the formwork supports.

The adjustment range of the formwork support is 75 mm, this enables to level the formwork horizontally. The load capacity is max. 8 kN.





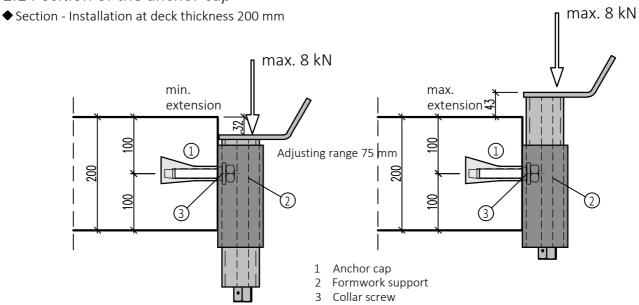
To operate the formwork and fall protection appropriate measures (e.g. placing a facade scaffold) are necessary on the outside.



2 Installation and detail: Anchor cap and formwork support

The formwork supports are attached to anchor sleeves which have been concreted into the deck resp. wall in advance, i.e. the division and installation of the anchor sleeves have to be carried out in advance.

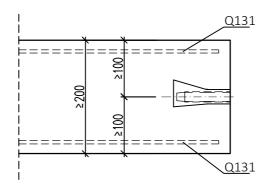
2.1 Position of the anchor cap



A stiff connection of the formwork elements must be ensured!

2.2 Minimum distances and deck thicknesses

◆ Minimum reinforcement of the slab with Q131 on top and below

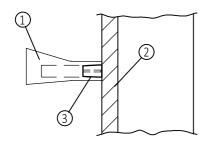




Minimum compressive strength of concrete $f_{c,200} = 15 \text{ N/mm}^2$

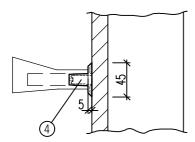


2.3 Attachment of the anchor sleeve to the formwork



◆ Fixation with nail plugs:

Nailing the nail plug on the form-facing and fixation of the anchor sleeve flush with the upper concrete edge.



◆ Fixation with nail plate:

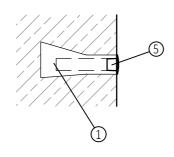
Nailing the nail plate on the formwork facing and attaching the anchor sleeve. Concrete has a 5 mm deep recess Ø45.

For removing the nail plate spanner part no. 466712 can be used.



When using the collar screw 2 washers must be installed here!

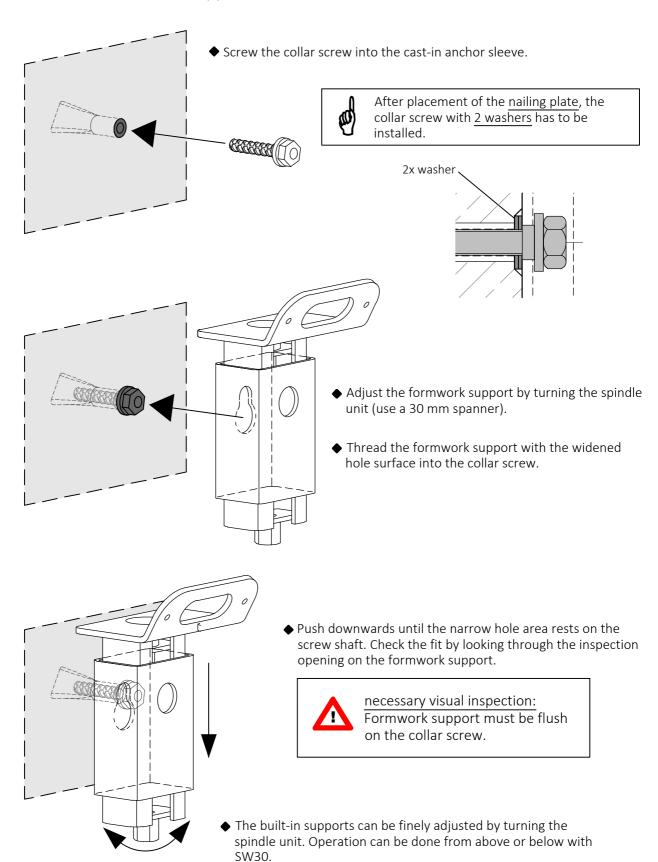
2.4 Closing the anchor sleeve after use



- 1 Anchor cap
- 2 Form-facing
- 3 Nailing plug
- 4 Nailing plate
- 5 Plug



2.5 Attachment of formwork support





3 Individual parts

Weight 9,8 kg

NOEtop formwork support Adjusting range 75 mm Part No. 164700



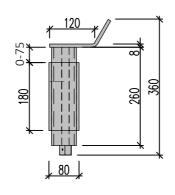


with tie-rod thread DW 15 mm Part No. 164704 Weight 0,3 kg

NOEtop bolt







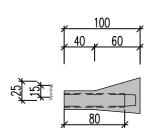
NOE washer shape Ø17 DIN 125

d=3 mm, Install 2 pieces, if the anchor cap with nailing plate was installed Part No. 380026 Weight 2,83 kg

Packaging unit: 250 pieces

NOE anchor cap

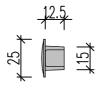
Packaging unit: 50 pieces Part No. 694901 Weight 3,35 kg





NOE plug

Packaging unit: 50 pieces Part No. 694904 Weight 0,1 kg



NOE nailing plug

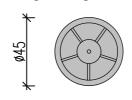
Packaging unit: 50 pieces Part No. 694902 Weight 0,2 kg

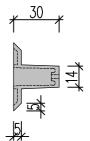




NOE nailing plate

Packaging unit: 50 pieces Part No. 694903 Weight 0,4 kg





Spanner for nailiing plate Part No. 466712 Weight 0,4 kg

THE FORMWORK



NOE-Schaltechnik Georg Meyer-Keller GmbH + Co. KG

Kuntzestrasse 72, 73079 Süssen, Germany T + 49 7162 13-1 F + 49 7162 13-288 info@noe.de www.noe.eu

Belgium

NOE-Bekistingtechniek N.V. info@noe.be www.noe.eu

France

NOE-France info@noefrance.fr www.noe.eu

Netherlands

NOE-Bekistingtechniek b.v. info@noe.nl www.noe.eu

Austria

NOE-Schaltechnik noe@noe-schaltechnik.at www.noe.eu

Poland

NOE-PL Sp. Zo.o. noe@noe.pl www.noe.pl

Switzerland

NOE-Schaltechnik info@noe.ch www.noe.eu